

ADDRESS

414 SW 13th Avenue Portland, OR 97205

AVAILABLE RETAIL SPACE

• SUITE 414 - 1,312 SF

RENTAL RATE

Please call for details

TRAFFIC COUNTS

W Burnside St - 23,037 ADT ('22) SW 13th Ave - 1,985 ADT ('22)

HIGHLIGHTS

- Centrally located space just off W Burnside in downtown's West End.
- Nearby businesses include Vans, McMenamins, Jake's Famous Crawfish, Nong's Khao Man Gai, Bamboo Sushi, Powell's City Of Books, Brewery Blocks, Aesop, Whole Foods, Cheryl's on 12th and Manly & Sons opening soon!
- 2nd generation cafe space with sinks/mop sink (no grease interceptor or hood/venting).
- Available now!









ICONIC WEST END BUILDING 414 SW 13TH AVENUE

SUITE 414 IMAGES


PORTLAND, OR

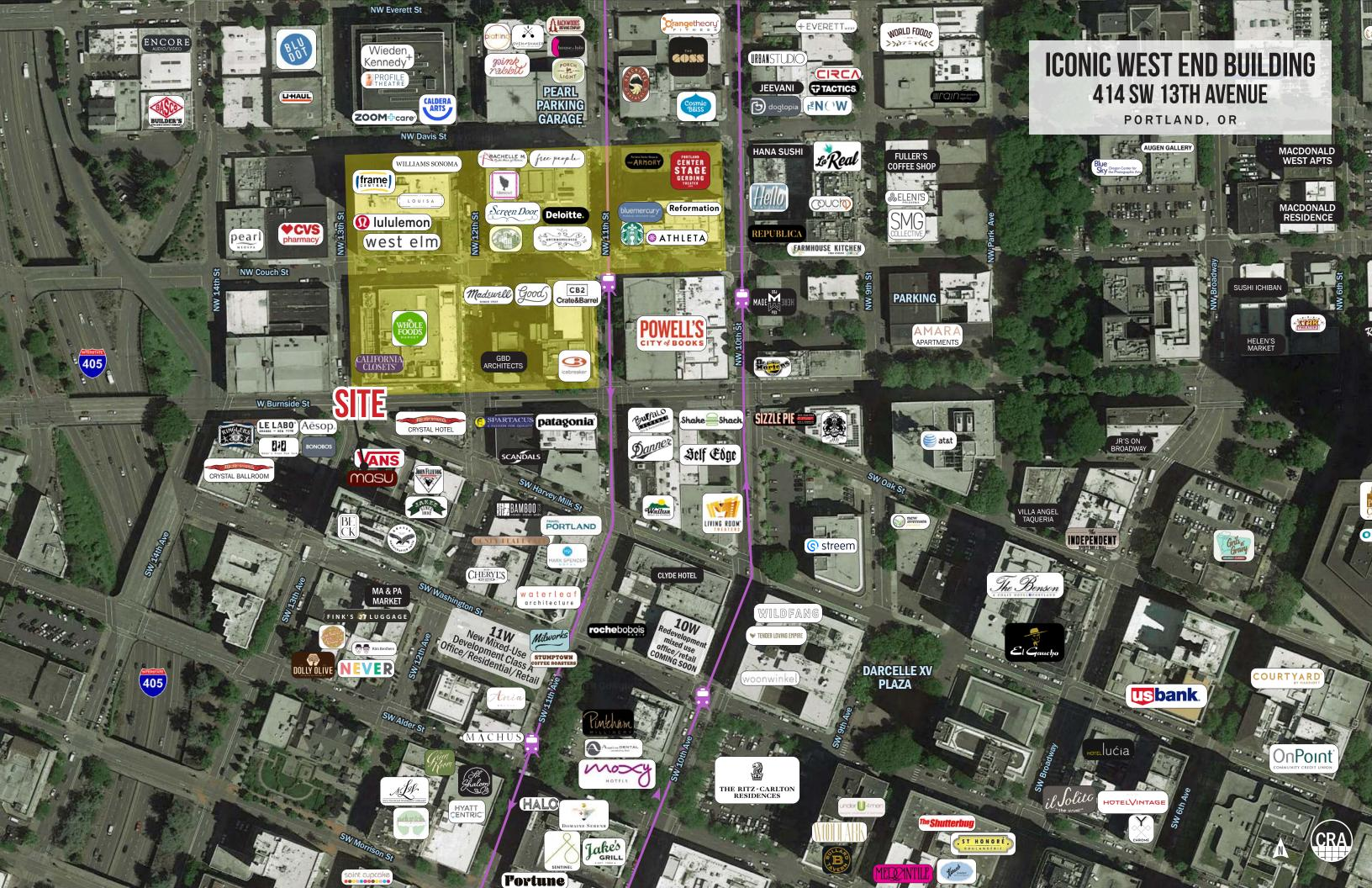








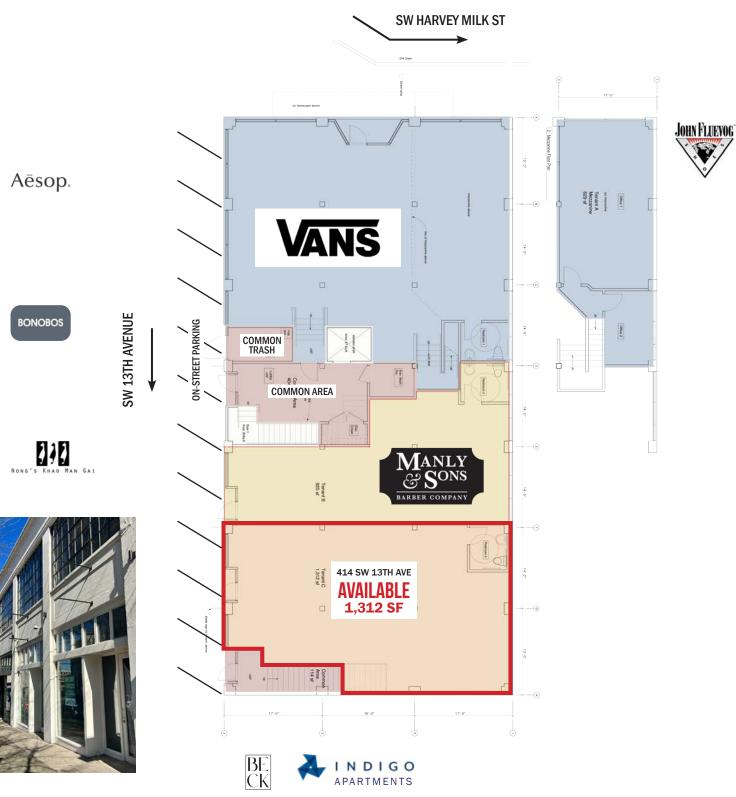




ICONIC WEST END BUILDING 414 SW 13TH AVENUE

FIRST FLOOR PLAN

PORTLAND, OR







ICONIC WEST END BUILDING 414 SW 13TH AVENUE

DEMOGRAPHIC SUMMARY

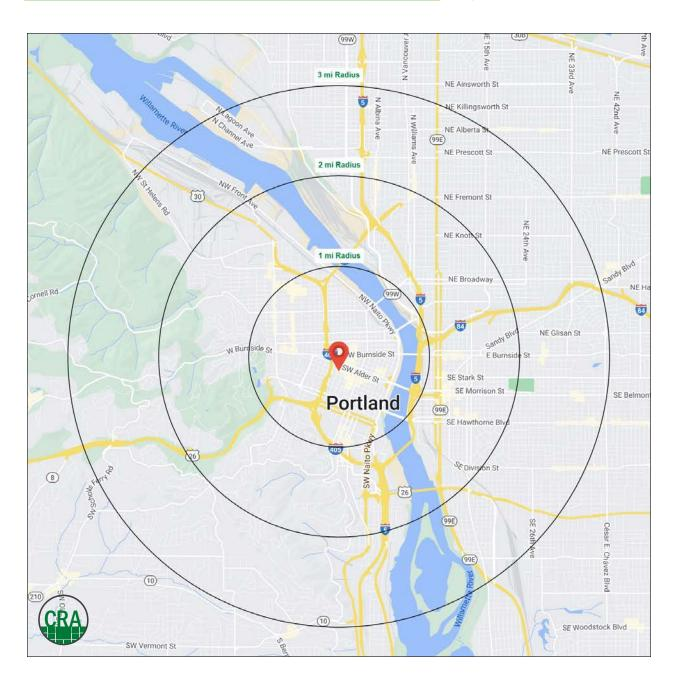
PORTLAND, OR

Source: Regis - SitesUSA (2024)	1 MILE	2 MILE	3 MILE
Estimated Population 2024	49,874	100,227	180,452
Estimated Households	32,594	61,133	98,843
Average HH Income	\$116,778	\$126,491	\$141,589
Median Home Value	\$658,235	\$715,658	\$723,808
Daytime Demographics 16+	115,940	201,594	264,379
Some College or Higher	82.4%	85.1%	85.8%

49,874Estimated Population 2024

1 MILE RADIUS

37.6 Median Age 1 MILE RADIUS



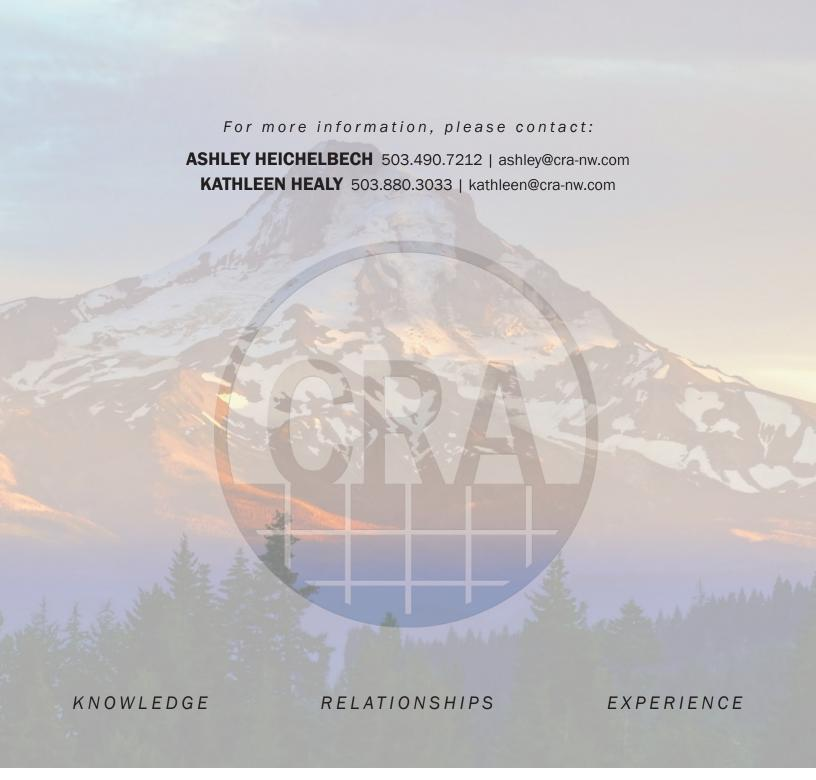
Summary Profile

2010-2020 Census, 2024 Estimates with 2029 Projections Calculated using Weighted Block Centroid from Block Groups



Lat/Lon: 45.5225/-122.6841

414 SW 13th Ave	1 mi	2 mi	3 mi
Portland, OR 97205	radius	radius	radius
Population			
2024 Estimated Population	49,874	100,227	180,452
2029 Projected Population	50,704	101,295	180,287
2020 Census Population	45,267	94,688	177,706
2010 Census Population	37,440	72,232	144,100
Projected Annual Growth 2024 to 2029	0.3%	0.2%	-
Historical Annual Growth 2010 to 2024	2.4%	2.8%	1.8%
2024 Median Age	37.6	37.8	38.2
Households			
2024 Estimated Households	32,594	61,133	98,843
2029 Projected Households	33,606	62,699	100,195
2020 Census Households	29,684	56,238	93,889
2010 Census Households	23,072	41,656	74,120
Projected Annual Growth 2024 to 2029	0.6%	0.5%	0.3%
Historical Annual Growth 2010 to 2024	2.9%	3.3%	2.4%
Race and Ethnicity			
2024 Estimated White	73.2%	74.3%	75.9%
2024 Estimated Black or African American	5.6%	5.5%	5.6%
2024 Estimated Asian or Pacific Islander	9.0%	8.1%	6.8%
2024 Estimated American Indian or Native Alaskan	0.9%	0.9%	0.7%
2024 Estimated Other Races	11.3%	11.2%	10.9%
2024 Estimated Hispanic	10.2%	10.0%	9.4%
Income			
2024 Estimated Average Household Income	\$116,778	\$126,491	\$141,589
2024 Estimated Median Household Income	\$76,886	\$87,706	\$101,091
2024 Estimated Per Capita Income	\$77,118	\$77,840	\$78,003
Education (Age 25+)			
2024 Estimated Elementary (Grade Level 0 to 8)	2.5%	1.8%	1.6%
2024 Estimated Some High School (Grade Level 9 to 11)	2.5%	2.0%	2.0%
2024 Estimated High School Graduate	12.6%	11.2%	10.6%
2024 Estimated Some College	16.2%	15.6%	15.1%
2024 Estimated Associates Degree Only	5.0%	4.8%	4.8%
2024 Estimated Bachelors Degree Only	32.5%	34.9%	36.7%
2024 Estimated Graduate Degree	28.8%	29.7%	29.2%
Business			
2024 Estimated Total Businesses	8,678	15,584	22,296
2024 Estimated Total Employees	99,029	170,400	214,220
2024 Estimated Employee Population per Business	11.4	10.9	9.6
2024 Estimated Residential Population per Business	5.7	6.4	8.1





Licensed brokers in Oregon & Washington



